

SWIFT's Solution for ESMIGECMS Services

ECMS Focus Session

June 2022 FINAL

Table of contents

- Highlight of the SWIFT Solution
- ECMS Ordering steps and guidance
- ECMS Services Main milestones and phases
- Documentation & Support



Highlight of the SWIFT Solution



ESMIG – High level service elements

ECMS

- Reuse existing ESMIG connectivity: using on-premises infrastructure, Alliance Cloud or U2A-only connectivity
- Connectivity compliance (leased lines)
- ECMS Release

A2A

- Use of ISO20022
- Use of BAH/BFH signature for A2A when reaching ECMS actors (CSD, TPA, Counterparties, NCBs).
- Only InterAct & FileAct Store and Forward (S&F)
- Addressing ECMS Core and Billing applications require specific Distinguished Names (DN)
- File retrieval of messages available for DiCoAs

U₂A

- Existing ESMIG SWIFT U2A portal URLs are reused for ECMS
- Usage of the SWIFT Login App mandatory. Java-based proxy solution is not supported for ECMS (phase out Nov 2023).
- USB personal token or HSM-based certificate can be used to access U2A



ECMS ordering steps and guidance



Ordering Steps

- There are two steps in the ordering process:
 - Subscription: Contract with SWIFT as Network Service Provider (NSP).

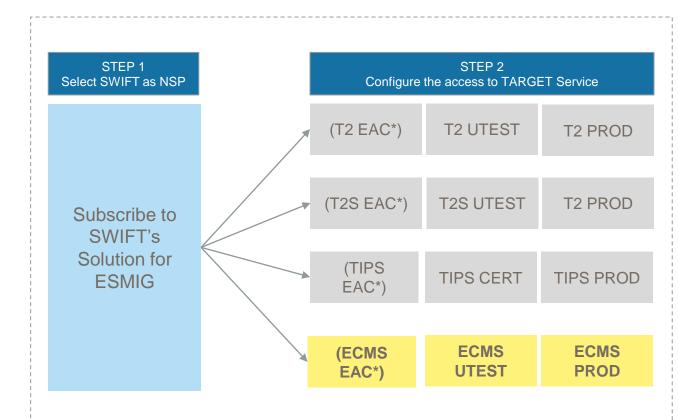
The <u>existing and new</u> customers of TARGET Services (T2, T2S, TIPS, ECMS) can select SWIFT as NSP for ESMIG by subscribing to SWIFT's Solution for ESMIG. SWIFT will review, approve, and confirm the subscription by e-mail within 2 weeks after the customer has submitted the subscription.

 Configuration: Ordering and provisioning to access the TARGET Service(s).

Each customer must use a specific e-form to configure the access (in U2A or A2A) for <u>each</u> applicable TARGET Service (T2, T2S, TIPS, ECMS), and for <u>each</u> applicable environment (EAC, CERT/UTEST & PROD). This will result in the registration in the related CUGs.

Note: No automatic subscription to ECMS services

Existing customers who contracted SWIFT as Network Service Provider, only need to order the specific ECMS Service for each applicable environment. This results in automatic registration in the ECMS CUG.



* EAC environment is not used by financial institutions


Ordering Steps



Ordering Process – STEP 1: Subscription TARGET Services: T2/T2S/TIPS/ECMS

- Not required if already contracted SWIFT as Network Service Provider.
- ☐ How to select SWIFT as Network Service Provider?
 - Complete the order subscription to <u>SWIFT's Solution</u> for ESMIG
 - Provide data for your institution in the order eform
 - Provide data in the "Order Information" section
 - Provide the BIC of your institution
 - (optionally) Add other BICs
 - In the Service profile, select "A2A and U2A" or "U2A-only" as applicable for your institution
 - Submit the order
 - The order will be approved by SWIFT within 2 weeks

Place orders



Subscription to SWIFT's Solution for ESMIG




Ordering Process – STEP 2: Configuration TARGET Service: ECMS

- How to configure access to ECMS service?
- For new ECMS customers, this step is mandatory as new Closed User Groups will be created.
- Customers must use a separate e-form to subscribe to the different ECMS environment (EAC, UTEST, PROD). The e-forms for customers will be available on swift.com, as per timeline agreed with the ESMIG operator and on time (3 weeks before for connectivity testing).

Typical information requested for the configuration:

- Administrative information such as reference to a commercial quotation, account manager e-mail address, own client reference for the order, etc.
- BIC for which the access is requested. Note: this BIC must have already been provided in a subscription e-form (STEP 1)
- National Central Bank to use as intermediate approver
- Preferred implementation/activation date (will depend on approval process and then lead time to implement)
- Choice of A2A and/or U2A access
- Technical details needed for U2A and/or A2A such as DNs, queues, routing preferences, etc.

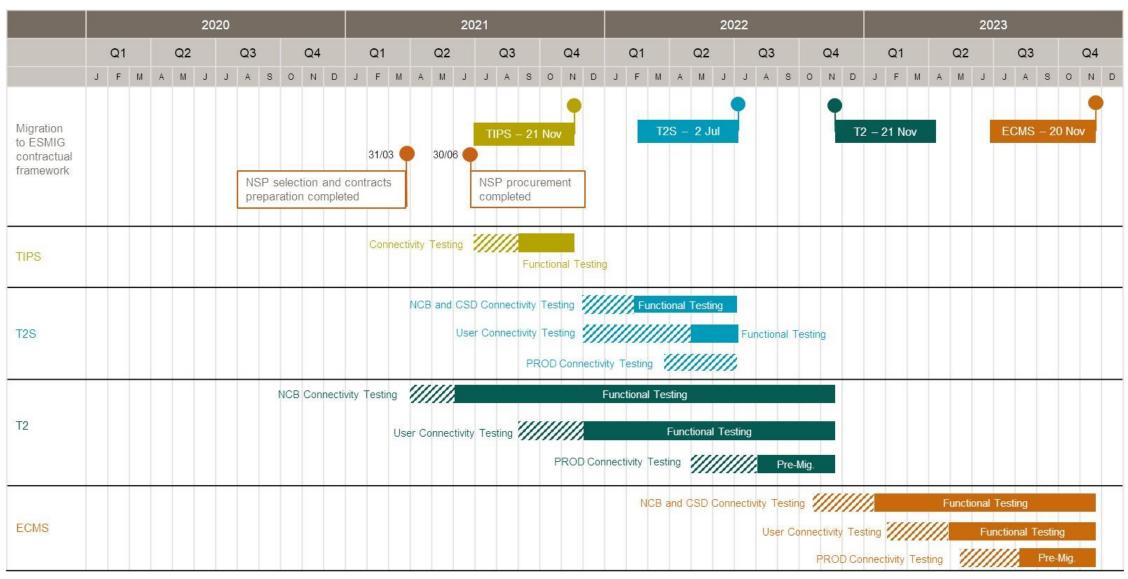


Configure the access to ECMS service

ECMS Services – Main milestones and phases



TARGET Services - Main milestones and phases





Availability of ECMS-related configuration e-forms

Important dates

Environment	Configuration form availability
EAC	22 Aug 2022
UTEST	1 Dec 2022
PROD	Jan 2023

Documentation & Support



Documentation

- SWIFT's Solution for ESMIG Service Description
 - Reference document for all customers who want to connect to ESMIG using SWIFT's Solution for ESMIG
 - Detailed Technical Solution Description, Ordering and Subscription, Support, Service Levels,...
 - Addressing (URLs) and reachability (Requestor/Responder DN) details

Example for ECMS

Application	Requestor/Responder DN
Billing	cn=billing,o=trgtxecm,o=swift
ECMS	cn=ecms,o=trgtxecm,o=swift

SWIFT's Solution for ESMIG U2A Setup Guide Step-by-Step

 Describe all the steps necessary to access the ESMIG services in User-to-Application (U2A) mode.

URLs for U2A

Application	URL
ESMIG portal (PROD)	https://esmig-portal.emip.swiftnet.sipn.swift.com
ESMIG portal (UTEST)	https://esmig-cert-portal.emip.swiftnet.sipn.swift.com
ESMIG Portal (EAC)	https://esmig-eac-portal.emip.swiftnet.sipn.swift.com



Where can I go if I need help?



ESMIG pages

Visit the **ESMIG pages** for programme news, updates and getting started guide

MySWIFT

ESMIG Support Page - A self-service portal containing documents, guidance on frequently asked questions and Knowledge Base Articles.

SWIFT Customer Support

SWIFT Customer Support teams are on hand 24/7 to answer specific queries if you don't find the information resources you are looking for.

Additional Support features for SWIFT's Solution for ESMIG

User Handbook

SWIFT's Solution for ESMIG – Service Description
U2A Setup Guide – Step-by-Step
U2A Connection Manager
Getting Started - U2A-only

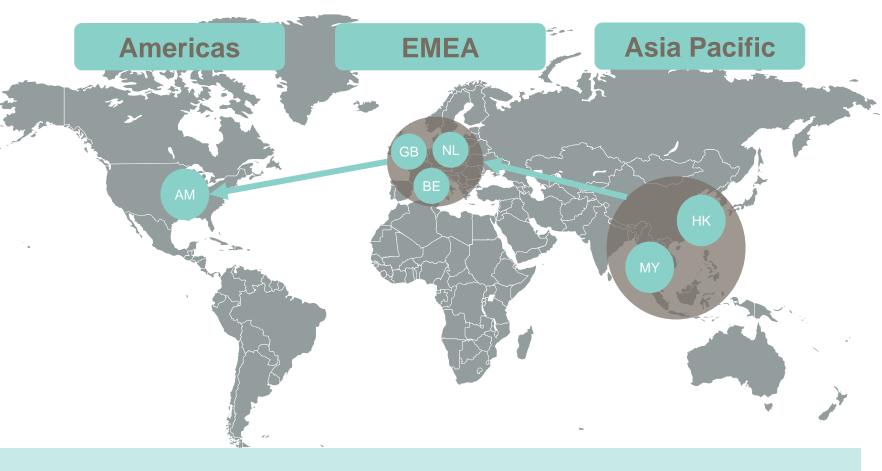
Knowledge Base

KB Articles
ESMIG FAQ



SWIFT Support Module for ESMIG

- 20 languages
- 6 global Support center's
- Phone (registered users)
- Case Manager
- Self-service
 - Knowledge Base
 - Self-help guides
- E-Mail



SWIFT Support Module for ESMIG



Coordination of 3-way problem resolution

Blocking or severe incident Customer/SWIFT/ESMIG Operator



Remote Access
Troubleshoot and diagnose critical problems







www.swift.com