

## Foreign Exchange Implications of Algorithmic Trading

Date: 23<sup>rd</sup> May 2007 Produced by: Toby Cole

The materials may not be used or relied upon in any way.

**CREDIT SUISSE SECURITIES (EUROPE) LIMITED** 

# **Algorithmic Trading**

"The Nissan Canton plant features 853 technologically advanced robots that will work alongside [a few] skilled employees." Is this our future?

Source: http://www.plantautomation-technology.com/projects/nissan\_canton/index.html#nissan\_canton7



In this presentation...

- Algorithmic Trading Do you mean what I mean?
- What is changing in the market?
- Implications of different algorithmic developments
- Discussion points

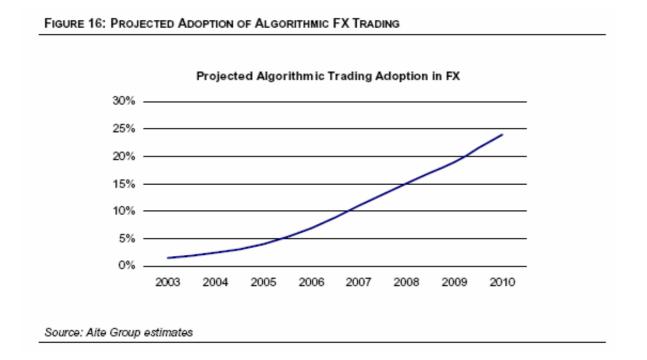


"Algorithmic Trade" – Do you mean what I mean?

- Statistical Trading "traditional" algo trading. Relative value trading, black box/CTA-style algorithms, macro portfolio models. Generates orders.
- Auto-hedging/Position Targeting dynamic monitoring and management of risk levels. Generates hedging orders.
- Algorithmic Execution automating trading styles and using technology to work the placement of trades. Does not generate orders.
- Liquidity Access optimisation of access to multiple trading venues. Does not generate orders.



# FX Market – Projected Algorithmic FX Trading

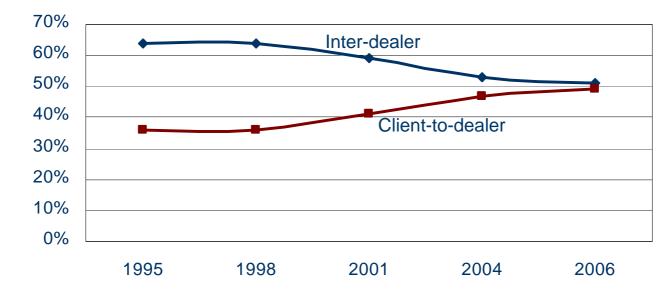


With an estimated 7% adoption rate at the end of 2006, algorithmic trading is clearly still in early stages. Expected to increase to approximately 25% be the end of 2010.

Source: Aite Group "Electronic FX: Welcome to the Banks' Neverland" April 2007



# Market Dynamics are Changing

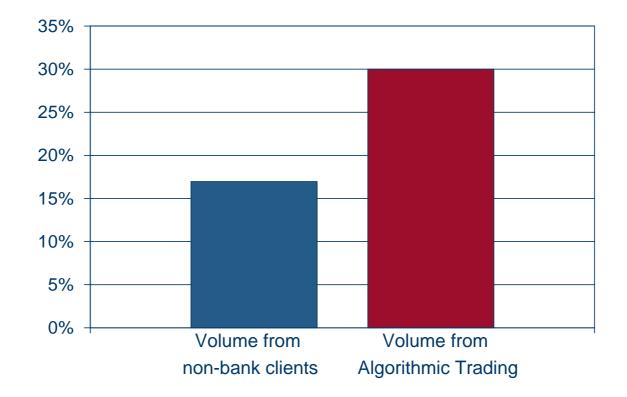


Source: Aite Group "Electronic FX: Welcome to the Banks' Neverland" April 2007

10 years ago Inter-bank market accounted for > 60% total daily t/o. End 2006 Customer Market was almost 50%



## **EBS** Volume Details



Q1 07 30% of EBS volume was from alogrithmic trading > Over \$100 bio / day



# **Statistical Trading**

Traditional algo trading. Relative value trading, black box/CTA-style algorithms, macro portfolio models

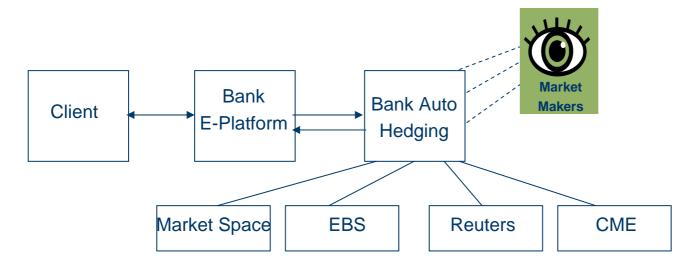
Already prevalent. Driven much of the growth in algo trading

Implications

- Hard to add value with traditional sales coverage or FX research
  > Purely a price relationship
  > Growth of quantitative research from banks
- Raises latency issue for banks
  - > Growth of auto-hedging and client profiling



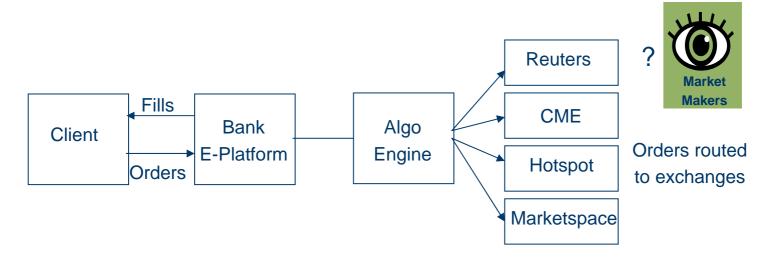
#### Auto-hedging Position Targeting – dynamic monitoring and management of risk levels



- Bank e-flow no longer managed by traders
- Market makers become position takers trying to leverage flows



#### Algorithmic Execution Automating trading styles and using technology to work the placement of trades

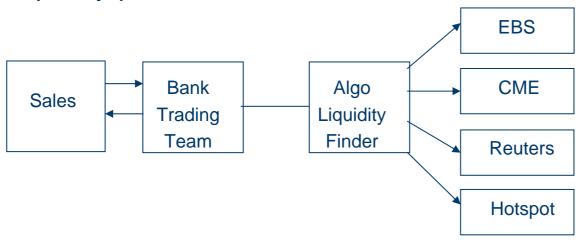


- Algo engine replaces rate engine
- Client pays a transparent commission
- Flows not observed by Sales/Trading



## Liquidity Access Optimisation of access to multiple trading venues

Algorithms used to provide DMA to exchange which is providing best liquidity/price



Optimised risk clearing for traders in a fragmented market > Improved efficiency for market makers > Market effectively becomes less fragmented



# Implications

#### Growth of statistical trading / Arb clients

- 1. Banks forced to reduce latency
  - > Pre-deal credit checking increasingly dropped as a consequence
  - > Pricing engines required in different locations
- 2. Decision to deal with a particular sophisticated e-client becomes an IT decision rather than a trading decision
- 3. Exchange model prospers as statistical traders require multilateral trading markets
- Traditional trading / sales execution headcount replaced by quant teams developing auto-hedging models and IT teams building fast links



## **Discussion Points**

- For all the talk of disintermediation the reality is that banks have the infrastructure and IT capacity to adapt to the changing market
- Costs re-directed to IT from Sales/Trading to quant research from macro research
- As ticket volumes increase settlement costs are under the spotlight
- Is Credit-Risk an issue?



## Disclaimer

This information has been issued by Credit Suisse Securities (Europe) Limited ("CS"), which is authorised and regulated by the Financial Services Authority for the conduct of investment business in the United Kingdom.

This material is provided to you by CS or any of its affiliates solely for informational purposes, is intended for your use only and does not constitute an offer or commitment, a solicitation of an offer or commitment, or any advice or recommendation, to enter into or conclude any transaction (whether on the indicative terms shown or otherwise).

This material has been prepared by CS based on assumptions and parameters determined by it in good faith. The assumptions and parameters used are not the only ones that might reasonably have been selected and therefore no guarantee is given as to the accuracy, completeness or reasonableness of any such quotations, disclosure or analyses. A variety of other or additional assumptions or parameters, or other market factors and other considerations, could result in different contemporaneous good faith analyses or assessment of the transaction described above. Past performance should not be taken as an indication or guarantee of future performance, and no representation or warranty, express or implied, is made regarding future performance. Opinions and estimates may be changed without notice. The information set forth above has been obtained from or based upon sources believed by CS to be reliable, but CS does not represent or warrant its accuracy or completeness. This material does not purport to contain all of the information that an interested party may desire. In all cases, interested parties should conduct their own investigation and analysis of the transaction(s) described in these materials and of the data set forth in them. Each person receiving these materials should make an independent assessment of the merits of pursuing a transaction described in these materials and should consult their own professional advisors.

